CAREWELL AGED CARE BED AND MATTRESS GUIDE

equipment

ODEN AGED CARE BED

Are you designing or operating a home that has residents who are high care? Are they in need of a low low bed for minimal restraints, but height to allow your carers to provide care without risk of damaging their backs? Knee breaks and adjustable foot panels to manage blood pooling? Is wall damage costing your home more than another staff member? And do you have a limited budget in which to do all this?

If any of these questions apply to you then the feature packed Oden may be the answer for your home.

- X lift functionality
- Head tilt functionality
- Electric three function bed
- Electric knee break
- Central Locking 125 mm Castors
- Epoxy powder coating
- Safe Working Load 215 kg
- In built leg extension
- Wood grain Head and foot board
- Height range: 210 to 760mm
- Removable metal infection pads

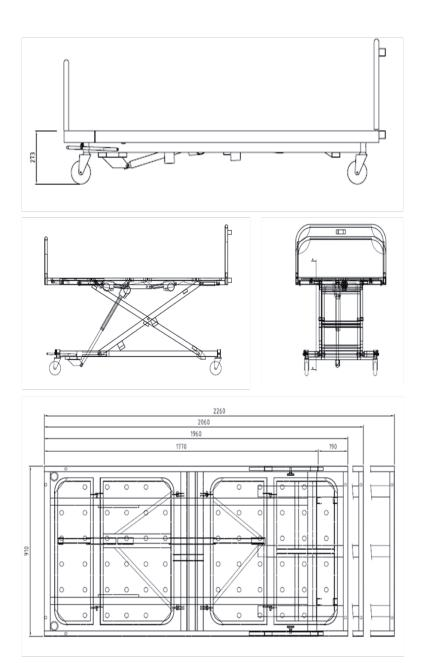


ODEN AG	ED CARE BED
CODE	DESCRIPTION
13651	3 section bed with central locking
NIMIR CARE BED	
14055	King single bed, 3 section
CROFT CA	ARE BED
13692	2 section bed with individual locking castors

Accessories:

14007	Carewell Side
14224	Carewell Ove
TBA	Carewell Self

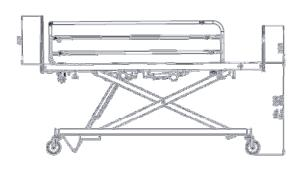
Carewell Side Rails Carewell Overhead Table Carewell Self Help Pole




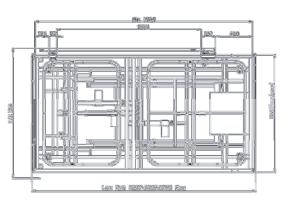
Technical Information

	Length Width		1960 ~ 2260 mm 910 mm
 length tilting angle tilting angle length length length Lowest Height (bottom mattress platform) Lowest Height (top mattress platform) 		190-215 76 cm 850 35 0 29 cm 30 cm 65 cm 21 cm 26 cm 76 cm	x 91cm
		215 kg max 47	dB
- push - pull		24V DC 6000 N 4000 N 4.2 mm,	l /Sec
	 tilting angle tilting angle length length length Lowest Height (bottom mattress platform) Lowest Height (top mattress platform) Top Height (top mattress platform) 	Width - length - tilting angle - tilting angle - length - length - length Lowest Height (bottom mattress platform) Lowest Height (top mattress platform) Top Height (top mattress platform) - push	Width 190-215 - length - tilting angle - tilting angle - tilting angle - tilting angle - length - length - length Lowest Height (bottom mattress platform) Lowest Height (top mattress platform) Top Height (top mattress platform) Top Height (top mattress platform) - push - push - pull

Nimir Technical Details









Technical Information

Max Dimensions		Length Width	1960 ~ 1060 m	2260 mm m
Patient surface dimension Backrest - length		76 cm		190~215 x 91cm 85°
Headrest Pelvic Thigh rest Calf rest Height Adjustment	 tilting angle length length length Lowest Height (bottom m Lowest Height (top mattrees) 	ess platform)	29 cm 30 cm 65 cm 35 cm 42 cm 76 cm	35°
Safe Working Load Measured noise level Electrical Details				215 kg or 350kg max 47dB

Supply Voltage		24V DC
Max. Load	~ push	6000 N
	~ pull	4000 N
Speed	-	4.2 mm/Sec
Duty Cycle		10% Max 2min/18 min





Pro-Flex Memory Foam Pressure Relieving Mattress

Designed to exceed even the most rigorous requirements of the acute care environment.

- Minimized shearing
- Outstanding comfort for longer , more restful sleep
- Superior in-bed mobility
- Waterlow Score 16.8
- Non turn mattress
- Non slip base
- Heel support
- Multi layered foam construction
- Mattress profiling
- Waterproof, breathable cover
- Stain resistant Fire resistant Antimicrobial
- Dust mite resistance
- Concealed Zip and Welded seams

ProVex Concave Memory Foam

The CareWell convex mattress is a 195cm long and 90cm wide mattress with wings covered in a waterproof PU cover. Ideal for use with patients prefer not to have side rails.

- Polyurethane two way stretch fusion cover
- Non slip PVC bottom
- Waterfall zipper 1800 to prevent moisture
- Slow recovery visco-elastic memory foam for body contour
- Bottom layer: high density foam for body support
- Raised wing edging
- Heel support
- Mattress profiling
- No turning required
- Depth: 140 mm Length: 1950 Width 90 Wing 190 mm
- Fire rated

PRO-FLEX	
CODE	DESCRIPTION
13650	Pro Flex Memory Foam Mattress - Single
14054	Pro Flex Memory Foam Mattress - King single

PROVEX CONCAVE	
CODE	DESCRIPTION
13652	Pro Vex Concave Memory Foam Mattress - Single

The CareWell Guarantee

Our goods come with a guarantee that you are entitles to a replacement or refund for a major failure and for compensation for any other reasonably foreseeable loss or damage. You are also entitles to have the goods repaired or replaced if the goods fail to be of acceptable quality and the failure does not amount to a major fault.

Key points:

- Three year warranty on the frame
- Three year warranty on all other parts including electronics
- Hand Control Excluded

CareWell manufactured parts carry a three year warranty against faulty workmanship, commencing from the date of manufacture. Parts not manufactured by CareWell carry the respective manufacturer's warranty with a minimum of three years, excluding batteries. The warranty includes the replacement of any parts that become defective during the warranty period through normal recommended use.

The warranty excludes repairs required arising out of any of the following – normal wear and tear, and abuse of product.





John Paul Product Manager

m: +64 21 728 359 ddi: +64 9 829 0595 e: john.paul@usImedical.co.nz